PRODUCT FEATURES

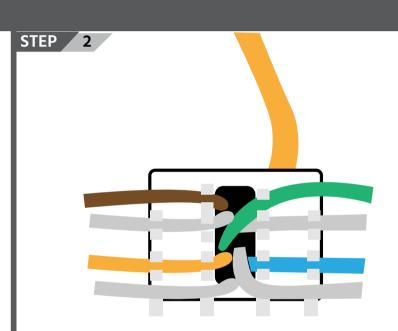
- Meets or exceeds Cat.6A EIA/TIA568B.2-1 Standard
- Modular Housing and Cover: Al & Zn with Ni plated
- RJ45 Jack Insert: Housing-Fireproof PBT UL-94V0, Contact-8P8C Berylium bronze with 3 to 50u" gold plated
- PCB: FR-4/1.6 mm UL-94V0
- IDC: Body-Fireproof PC/ABS UL-94V0, Pin-Phosphor bronze & tinned
- Label Color Code:T568A/B
- IDC Terminal: For 22-26AWG Cable



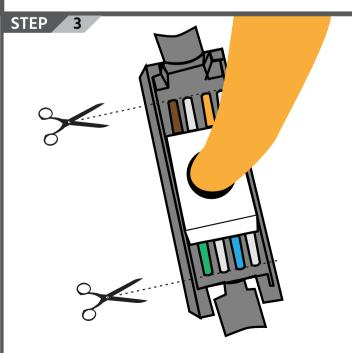
INSTALLATION

STEP 1

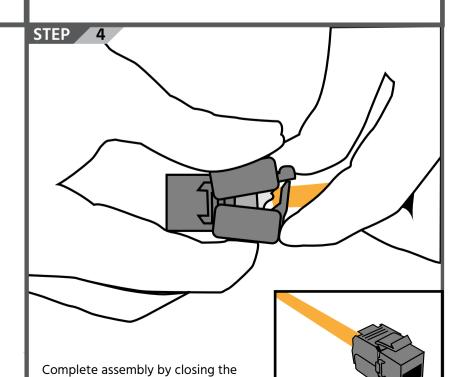
Strip approximately 40mm of the cable jacket and then fold back the foil and the braid shield.



Follow the labelled colors on the modular covera and set each wire into the proper position to ensure the ground wiring connects properly.



Place the assembled modular cover into the module and cut the wires evenly to fit.



module and then trim any excess wire.